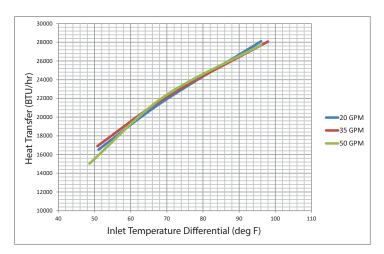
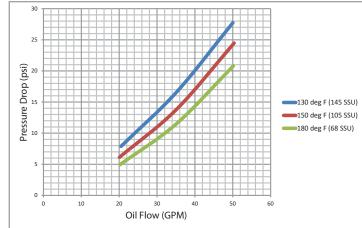
Ultra-Kool UK8-50

PERFORMANCE CURVES





PACKAGE DIMENSIONS

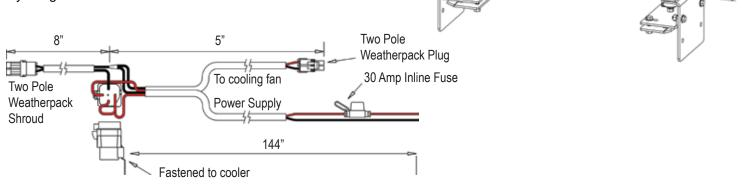
Each UK8-50-SS-12VDC comes standard with a 10 micron filler breather, 10 micron filter with a 25 psi bypass, power harness and quick mount bracket set.

Port Sizes

Suction 2" NPT
Relief Valve Return 1" NPT
Drain 3/4" NPT
Cooler Return SAE -20

Weight

Dry Weight 118 lbs



(19.81)

1-888-99-FORCE

Service Centers and Sales

© 2019 FORCE America, Inc. FA 931-1119-02

		Atlanta, GA (Atlanta Powertrain™) Seattle, WA (Mobile Equipment Systems™)			www.atlantapowertrain.com www.mobileequip.com	
	Bismarck, ND Charlotte, NC Chicago, IL Columbus, OH Dallas, TX	800-624-7568 800-788-8598 800-433-5765 888-449-0356 800-893-7225	Denver, CO Fort Dodge, IA Kansas City, MO Memphis, TN Milwaukee, WI	888-833-7711 800-362-2994 800-383-4724 888-845-5876 800-722-5844	Minneapolis, MN Philadelphia, PA Salt Lake City, UT	800-328-273 800-492-662 877-230-050
L			<u> </u>			

501 East Cliff Road Burnsville, Minnesota 55337 www.forceamerica.com



The Ultra-Kool is a compact

hydraulic reservoir, filter

and cooler system. The

EnduraGuard™ filter

applications.

stainless steel construction,

housing and filler breather,

and frame isolation mounts

make this perfect for severe

Ultra-Kool

UK8-50

FEATURES

High Flow Capacity

- 50 GPM rated cooler and filter circuit
- SAE -20 return ports for low pressure drop

Multiple Mounting Options

- System includes quick mount brackets, no drilling required
- Option to mount direct to truck frame

Space Saving Design

- Behind the cab mounting requires less than 12" of space

Multiple Fan Switching Options

- Power harness and relay come standard
- Optional harness for air or electric shift PTOs
- Temperature switch option for fan activation at 120 degrees F oil temperature
- Override switch option for additional fan control



888-99FORCE

Ultra-Kool UK8-50

Configure your own system by selecting model codes from each option below.





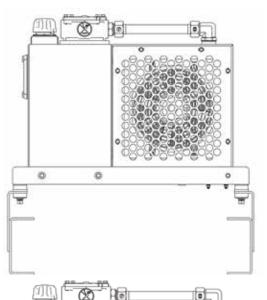


BASE MODEL

SWITCHING KIT

OVERRIDE KIT

$\mathsf{M} \; \mathsf{O} \; \mathsf{U} \; \mathsf{N} \; \mathsf{T} \; \mathsf{I} \; \mathsf{N} \; \mathsf{G} \quad \mathsf{O} \; \mathsf{P} \; \mathsf{T} \; \mathsf{I} \; \mathsf{O} \; \mathsf{N} \; \mathsf{S}$



DIRECT MOUNT

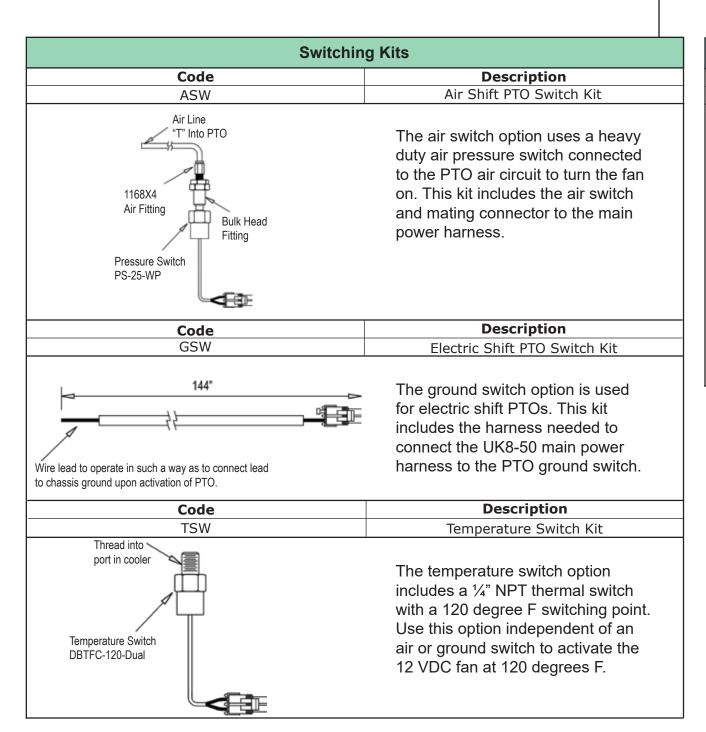
Directly mount the provided brackets to the truck frame and discard the quick mount brackets.

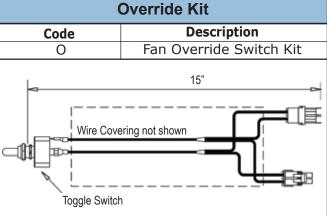


Use quick mount brackets to attach to the top of the truck frame rail. Does not require any drilling or modification to the truck frame.

QUICK MOUNT OPTION #2

Reverse the quick mount brackets to attach to the top of thicker frames. Does not require any drilling or modification to the truck frame.





The Override Kit includes a toggle switch which allows fan activation. Use this option in conjunction with one of the Switching Kits (ASW, GSW, TSW).